



CUBO SLIM WASHPLANE



The Cubo Slim washplane is a bold yet elegant design, hand made in Melbourne, Australia. The Cubo washplane has a matching solid surface removable cover plate for concealed drainage, allowing for a clean design and easy maintenance. A matching splashback option is available.

Being part of the Omvivo MADE collection Cubo can be tailored to suit your specification and application, including custom sizes and colours.

SPECIFICATIONS

Finishes:







White

Cloud (D)

Aria Carrara (P)

Terrazzo (P) D: Deluxe

P: Premium

Material:

Matt Solid surface - 100% Acrylic

Overflow:

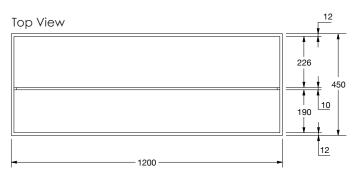
No


Assembly:

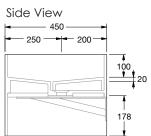
Steel cantilever brackets and waste supplied

Faucet Details:

Min 200mm wall spout/faucet recommended







Dimensions are shown in millimetres. Due to the handcrafted nature of Omvivo products measurements are subject to a +/- 5mm manufacturing tolerance.

